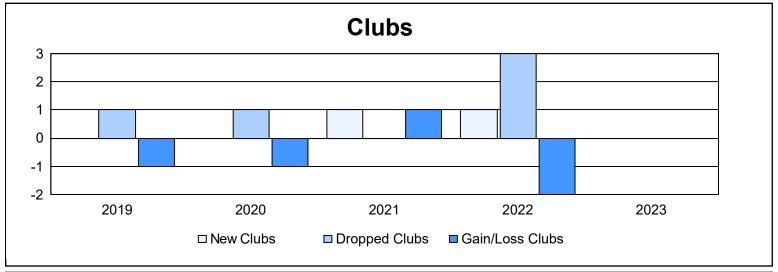
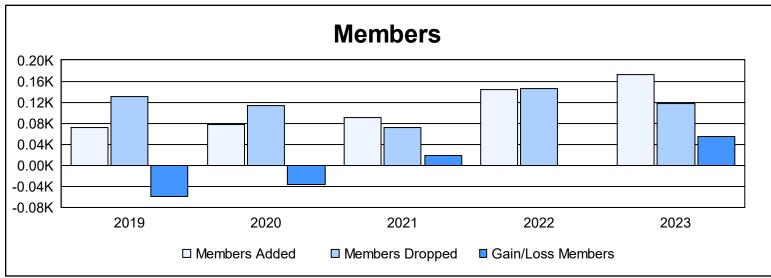
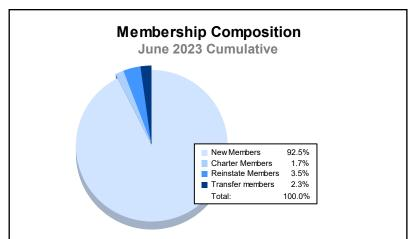
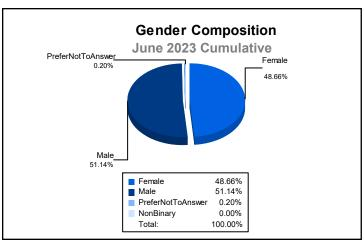
District 8 S As of June 2023 Cumulative

Year	New Clubs	Dropped Clubs	Gain/ Loss Clubs	New Members	Charter Members	Reinstate Members	Transfer Members	Total Member Added	Total Members Dropped	Gain/ Loss Members
2018-2019	0	1	-1	63	2	5	1	71	131	-60
2019-2020	0	1	-1	65	3	7	2	77	113	-36
2020-2021	1	0	1	68	18	2	2	90	72	18
2021-2022	1	3	-2	89	41	11	3	144	145	-1
2022-2023	0	0	0	160	3	6	4	173	118	55
Average	0	1	-1	89	13	6	2	111	116	-5









MBR0065 Page 2 of 2 9/8/2023 4:11:56PM